

DRAFT Capital Improvement Five -Year Program (2020 ~ 2024)

May 28, 2019

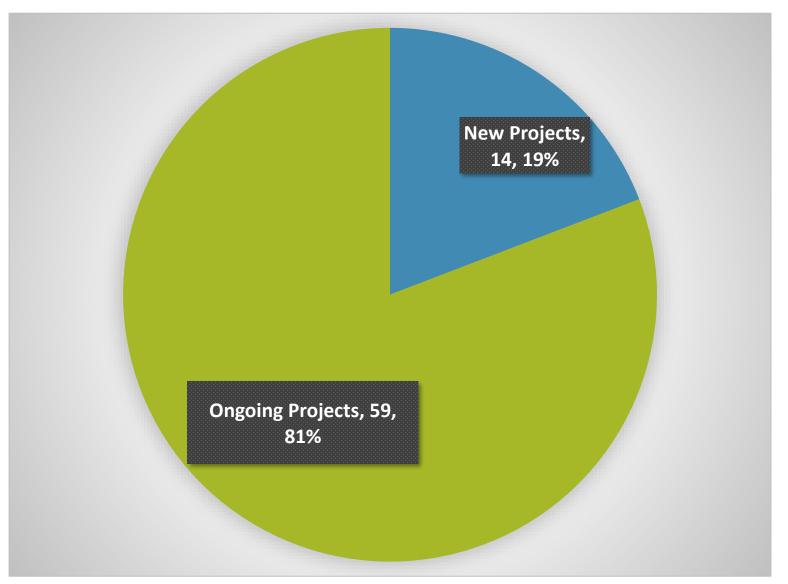


Summary of Public Works Delivered Completed Projects Seven Years Average: 10 Projects at \$12 Million

Number of Capital Projects Completed by Year, (\$ in Millions, Number of Projects) \$26, \$11, 15 14 \$6, 10 \$5,8 \$26,8 \$9,6 \$2,5 Year 2013 Year 2014 Year 2015 Year 2016 Year 2017 Year 2018 Year 2019



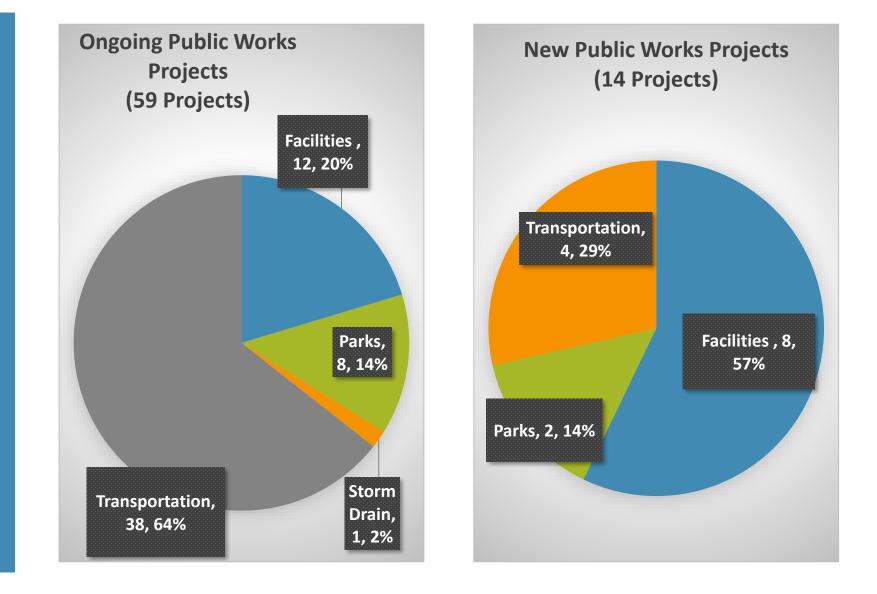
CIP Projects delivered by Public Works



\*Total 73 projects, excluding Development and Water/Wastewater projects



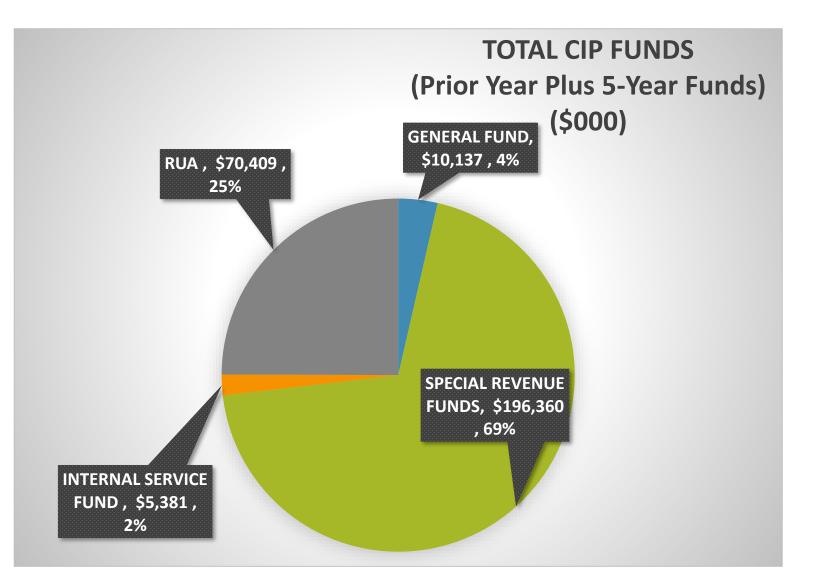
Types of Projects Delivered by Public Works



\*Total 73 projects, excluding Development and Water/Wastewater projects

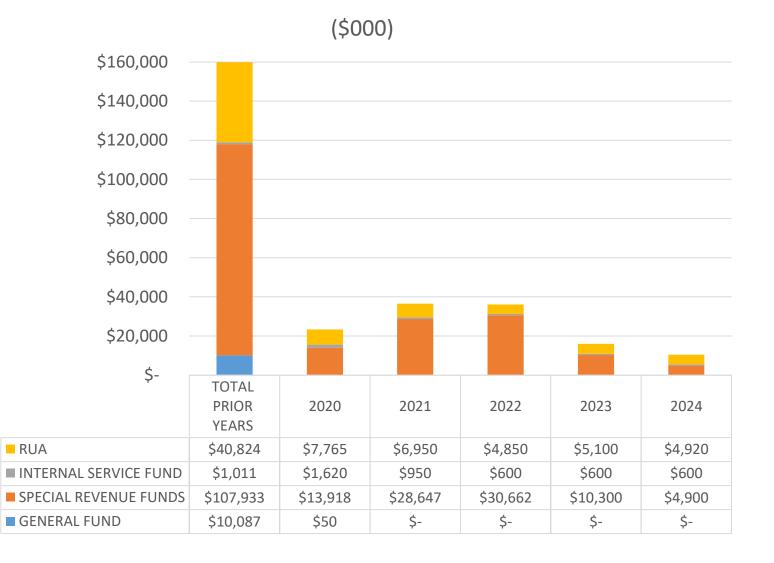


Summary of Multi-Year Funding by Sources (\$282 M)



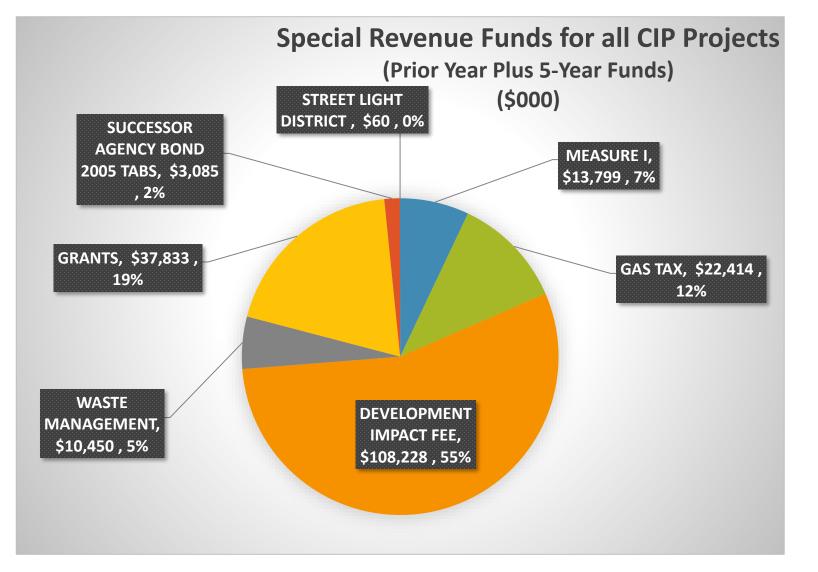


Summary of Multi-Year Funding Sources by Year (\$282 M)





Multi-Year Special Revenue Funding by Sources (Total \$196M)





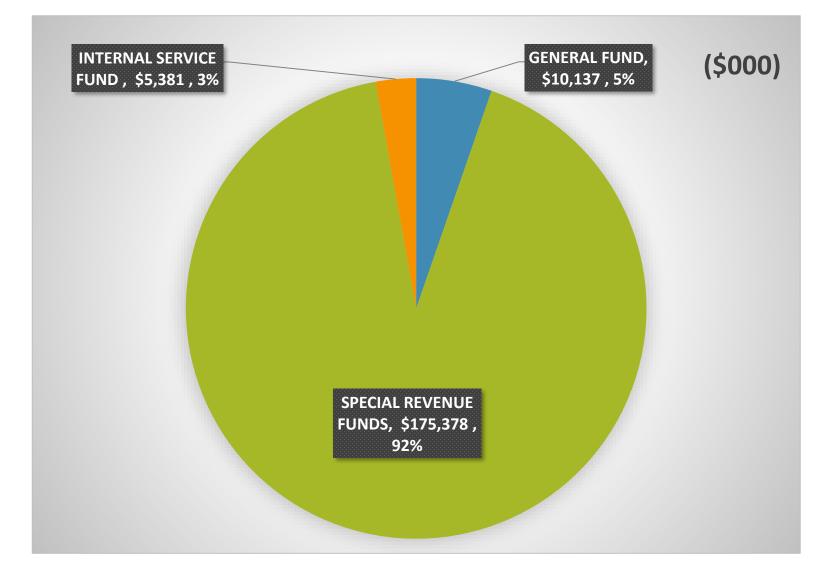
Multi-Year Special Revenue Funding Sources by Year (Total \$196M)



### Distribution of Special Revenues Funds for All CIP Projects (\$000)



Summary Funding by Sources (Public Works Only) (Total \$191M)





Summary Funding Sources by Year (Public Works Only) (Total \$191M)

## Funds for Public Works Delivered CIP Projects (\$000)





## Appropriations for Existing Continuing Projects

Fund Type	Р	<b>rior Years</b> (\$000)	<b>2020</b> (\$000)
GENERAL FUND	\$	10,087	
SPECIAL REVENUE FUNDS	\$	107,933	\$ 12,843
INTERNAL SERVICE FUND	\$	1,011	\$ -
RIALTO UTILITY AUTHORITY	\$	40,824	\$ 1,540
Total	\$	159,855	\$ 14,383



## Appropriations for Proposed New Projects

Fund Type	<b>2020</b> (\$000)	
GENERAL FUND	\$	50
SPECIAL REVENUE FUNDS	\$	1,075
INTERNAL SERVICE FUND	\$	1,620
RIALTO UTILITY AUTHORITY	\$	6,225
Total	\$	8,970



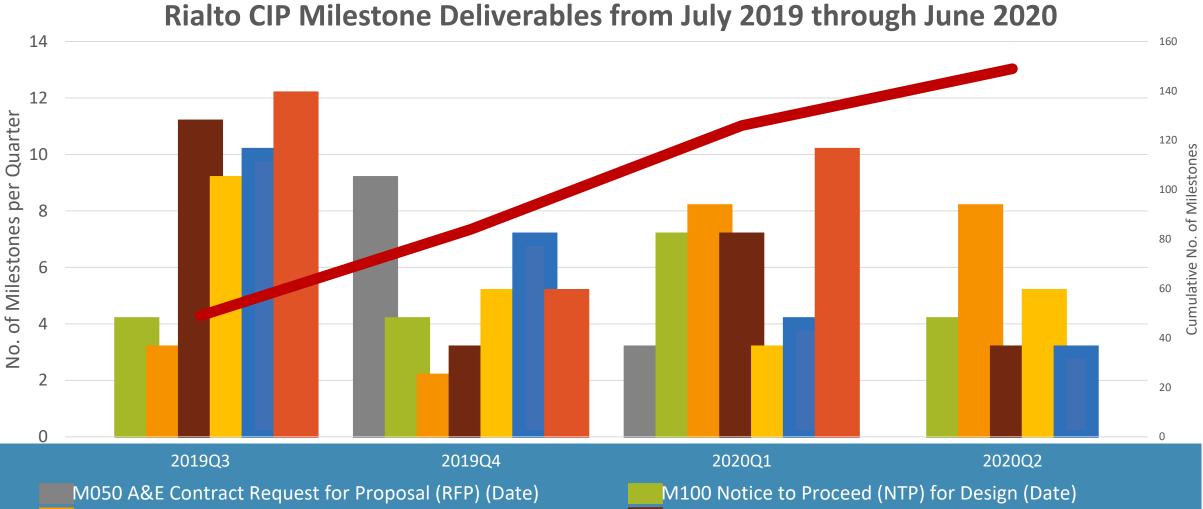
Projects Expecting Construction Completion within 12 Months

Project Name	Status	Completion Date (YR/QTR)
METROLINK PARKING LOT & DEPOT IMPROV II	Construction	Q3/19
STREET OVERLAY: • Rialto • Merrill • Linden • Valley	Construction	Q3/19
STREET SLURRY SEAL- ZONE 4	Construction	Q3/19
TRAFFIC CALMING @ CASA GRANDE	Planning	Q4/19
TRAFFIC SIGNAL BATTERY BACKUP SYSTEM	Construction	Q4/19
CEDAR AVENUE SIDEWALK IMPROVEMENTS	Construction	Q4/19
ETIWANDA CORRIDOR - TDA/ATP/MSRC	Design	Q1/20
CURB, GUTTER, & SIDEWALK (CDBG)	Bidding	Q1/20
TRAFFIC SIGNAL @ PEPPER/WINCHESTER	Bidding	Q2/20



Transportatio n Projects in Construction Expecting to Continue in FY2021

Project Name	Status	Completion Date (YR/QTR)
RANDALL AVE WIDENING - CACTUS/RIVERSIDE	Construction	Q3/20
ALDER WIDENING - BASELINE/RENAISSANCE	Construction	Q3/20



M200 Ready to Advertise (Date)

M300 NTP for Construction (Date)

M500 Closeout Complete (Date)

M100 Notice to Proceed (NTP) for Design (Date M250 Construction Contract Award (Date) M400 Construction Contract Acceptance (Date) Cumulative

#### Tier 1: Prioritize Projects by Group

#### Tier 2: Rank Projects by Score within Group D

A-Projects in ConstructionB-Funding DeadlineC-Mandated-Safety ProjectsD-Others

Funding Availability Project Readiness Benefit Factor Conformance to General/Specific Plan



Proposed Prioritizing Approach

16



Public Works Completed Projects 2018 & 2019

Projects	Actual Project Cost
CDBG Curb, Gutter, & Sidewalk, Zone 3	\$580,526
Riverside and San Bernardino	\$5,785,651
Ayala Widening Project	\$7,595,676
Bloomington Median Riverside to San Bernardino	\$497,150
2016-2017 Annual Street Overlay Project	\$2,200,208
Overlay	\$3,004,061
Slurry Seal	\$1,786,054



Proposed Projects in 2019

Category/Project Name/Funding [\$000]	Project Number	FY2019 Budget Amount (\$000)
Transportation: STREET OVERLAY 2019 (Pepper) [SB- 1 \$1,800K, Measure I \$600]	190804	\$2,400
Transportation: STREET SLURRY SEAL 2019 (Zone 3) [Waste Mgt \$2,400k, Measure I \$100K]	190805	\$2,500
Transportation: CURB, GUTTER, SIDEWALK IMPROVMENTS 2019 [Gas Tax]	190806	\$200
Transportation: TRAFFIC CALMING @ CASA GRANDE [Measure I]	190809	\$100
Transportation: EASTON SIDEWALK PROJECT (WEST OF ACACIA) [Measure I]	190811	\$120
Transportation: BASELINE PARKWAY IMPROVEMENTS (ACACIA TO MERIDIAN) [Measure I]	190812	\$200



## Proposed New Projects in FY2020

Category/Project Name/Funding	Project Number	FY2020 Budget Amount (\$000)
Transportation: Ayala/Fitzgerald TS [Fair Share Agreement]	190810	\$300
Transportation: Street Overlay 2020 (Riverside) [Measure I \$600K, Gas Tax \$400K, SB-1 \$1,800K]	200804	\$2,800
Transportation: Street Slurry Seal 2020 (Zone 2) [Measure I \$100K, Gas Tax \$200K, Waste Management \$1,200K]	200805	\$1,500
Transportation: Safety Lights Conversion to LED [Street Light District]	200806	\$60
Transportation: Alder Interchange SR-210 [Fair Share Agreement]	200808	\$465
Transportation: Curb, Gutter, Sidewalk Improvements 2020 [Gas Tax]	200809	\$300
Transportation: Pavement Crack Sealing 2020 [Gas Tax]	200810	\$300
Transportation: PUBLIC RIGHT OF WAY- ADA TRANSITION PLAN [Measure I] ***CARRYFORWARD AMOUNT 100K***	190808	\$250



# Q&A