California

March 02, 2021

TO: The Honorable Mayor and City Council,

City Administrator, Deputy City Manager, Interim Finance Director

FROM: Edward J. Carrillo - City Treasurer

TREASURER'S MONTHLY REPORT - NOVEMBER 2020

TREASURER'S PORTFOLIO	282,066,984.35	100%	
Cash with Fiscal Agents - RUA (Concession Agreement)	25,797,741.37	9%	Р
Cash with Fiscal Agents - (Restricted Bond Issues)	5,273,508.86	2%	0
Public Agency Retirement Services - OPEB (Restricted Funds)	16,818,776.87	6%	N
General Fund Economic Reserve (Restricted Funds)	25,775,228.67	9%	M
Pepper Avenue Extension (Restricted Accounts)	323,420.14	0%	L
Cemetery Endowment Fund (Restricted Accounts)	340,830.43	0%	F,K
Escrow Accounts	14,722,527.44	5%	Ε
Other Bank Accounts + Cash Sweep Bank Accounts	1,765,831.53	1%	D,J
Rialto Utility Authority (RUA) Pre-existing Investments + Cash Sweep Bank Account	21,817,271.71	8%	C,I
Rialto Successor Agency (RSA) + Cash Sweep Bank Account	7,736,064.27	3%	B,H
General Pooled Funds Investments + Cash Sweep Bank Account	161,695,785.06	57%	A,G
			REF

The City's Treasurer expects to have sufficient cash for the next six months, including use of General Fund's cash reserves.

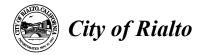
The City of Rialto's Investments and funds management is in compliance with the City's Investment Policy and State Mandates. Pooled Investments have liquidity below 30 days, and therefore carry Market Value at Issued Value. Wells Fargo Advisors, Clearwater Analytics and Union Bank of California provided the Market Value of the investments held in custody. Union Bank of California (Corporate Trust Dept) and US Bank (Corporate Trust Dept.) provided Fiscal Agent information.



TREASURER'S BANK RECONCILIATION BALANCE SHEET

	NOVEMBER 2020	
ACTIVE ACCOUNTS	BALANCE	REF
GENERAL BANK ACCOUNT**	(862,978.78)	A
RSA BANK ACCOUNT**	1,499.22	В
RUA BANK ACCOUNT**	(10,198.70)	С
SPORTS CENTER/POOL**		
AMBULANCE LOCKBOX**	•	
FLEXIBLE BENEFIT**		
BANK CARD	•	
PAYROLL CLEARING	.,00=0	
LIABILITY ACCT./CARL WARREN & CO	,	
PEPPER AVENUE		
WORKERS COMP/I WP CLAIMS SOLUTIONS	,	
PROPERTY EVIDENCE MONIES	,000.00	
OTHER BANK ACCOUNTS	1,540,114.23	D
EVED OV GOVIGED VATION DOG IEST	050 004 05	
ENERGY CONSERVATION PROJECTSOLAR PROJECT	•	
	•	
AYALA @ 210 PARTNERS LLC		
ALDER AVENUE	7 7	
	-1 1	
LAUREL/WALNUT/LOCUST	77	
SUB ACCOUNT A ESCROW ACCOUNTS	4,823,252.46 14,722,527.44	Е
LUCKOTT ACCOUNTS	14,122,321.44	E
CEMETERY ENDOWMENT FUND	25,691.72	
RESTRICTED ACCOUNTS	25,691.72	F

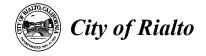
Note (**) - Cash is swept into Goverment Money Market Fund Sweep Accounts with Wells Fargo to earn interest on undisbursed monies. Accounts with negative balances are due to current month's outstanding checks.



SCHEDULE OF INVESTMENTS GENERAL POOLED FUNDS / INVESTMENTS - REF: G NOVEMBER 2020

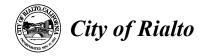
T		Т			1	1	1	T					T
	PURCHASE	CALL	MATURITY	COUPON		DAYS	MONTHS	REMAINING LIFE	CREDIT	AMOUNT		PAR	MARKET
SOURCE	DATE	DATE	DATE	RATE	YIELD	OF INV.	OF INV.	IN MONTHS	RATING	INVESTED	REF	VALUE	VALUE
WELLS FARGO CASH SWEEP ACCOUNT													
POOLED FUNDS - GENERAL	11/01/20	-	11/01/20	-	-	0	1	-	-	4,041,027.76		4,041,027.76	4,041,027.76
SHARES PURCHASED	11/01/20		11/30/20			30	1		-	6,473,751.26		6,473,751.26	6,473,751.26
SHARES REDEEMED	11/01/20		11/30/20			30	1	-		(7,614,422.57)		(7,614,422.57)	(7,614,422.57)
INTEREST EARNED - GENERAL FUND ACCOUNT	11/01/20		11/30/20		0.01%	29	1			75.16		75.16	75.16
CASH SWEEP BALANCE / (FUNDS PENDING REDEMPTION) - GENERAL	11/01/20	-	11/30/20		-	29	1		_	246,015.25		246,015.25	246,015.25
SUBTOTAL										3,146,446.86		3,146,446.86	3,146,446.86
PACIFIC PREMIER BANK #0314													
POOLED FUNDS - #0314	11/01/20	-	11/01/20		2.35%	0	0		_	5,188,903.75		5,188,903.75	5,188,903.75
INTEREST EARNED #0314	11/01/20		11/30/20			29	1			850.71		850.71	850.71
SUBTOTAL										5,189,754.46		5,189,754.46	5,189,754.46
PACIFIC PREMIER BANK #7667													
POOLED FUNDS - #7667	11/01/20	-	11/01/20		2.35%	0	0		_	3,525,905.74		3,525,905.74	3,525,905.74
BANKING FEE	11/01/20	-	11/30/20	-		29	1		-	(25.00)		(25.00)	(25.00)
INTEREST EARNED #7667	11/01/20		11/30/20		-	29	1		-	578.06		578.06	578.06
SUBTOTAL										3,526,458.80		3,526,458.80	3,526,458.80
LAIF - CALIFORNIA STATE POOL													
POOLED FUNDS - LAIF	11/01/20	-	11/01/20	-	0.60%	0	0			20,617,192.49		20,617,192.49	20,617,192.49
SUBTOTAL		•	•					*		20,617,192.49		20,617,192.49	20,617,192.49
WELLS FARGO ADVISORS - CERTIFICATES OF DEPOSITS													
38148JX63GOLDMAN SACHS BANK - CD (CUSIP 38148JX63) - 5 YR.	11/06/15	-	11/04/20	2.20%	2.19%	1825	60		-	(249,525.01)		(248,000.00)	
WFA CASH	11/30/20	-	11/30/20	-		0	0			553.14		553.14	553.14
SUBTOTAL					•					553.14		553.14	553.14
WELLS FARGO ADVISORS - CITY OF RIALTO													
95000N3P2 - WELLS FARGO & CO MULTISTEP UP CPN MTN CALLABLE	01/19/18	01/23/21	01/23/23	2.30%	2.29%	1830	60	26	BBB+	5,000,000.00		5,000,000.00	5,001,450.00
06747PSD2 - BARCLAYS BANK PLC GLOBAL MTN CALLABLE	05/18/20	05/21/21	11/21/23	1.90%	1.89%	1282	42	36	A	1,500,000.00		1,500,000.00	1,505,340.00
WFA TREASURY MONEY MARKET	11/30/20		11/30/20		0.02%	0	0			863.02		863.02	863.02
WFA CASH	11/30/20		11/30/20			0	0			57.34		57.34	57.34
SUBTOTAL		1			1				1	6,500,920.36		6,500,920.36	6,507,710.36

NOTE. G (CONTINUED TO NEXT PAGE)



SCHEDULE OF INVESTMENTS GENERAL POOLED FUNDS / INVESTMENTS - REF: G (CONTINUED) NOVEMBER 2020

	PURCHASE	CALL	MATURITY	COUPON		DAYS	MONTHS	REMAINING LIFE	CREDIT	AMOUNT		PAR	MARKET
SOURCE	DATE	DATE	DATE	RATE	YIELD	OF INV.	OF INV.	IN MONTHS	RATING	INVESTED	REF	VALUE	VALUE
WELLS FARGO ADVISORS - CUSTODIAL													
46625HRT9JP MORGAN - NOTE (CUSIP 46625HRT9) - 4 YR.	05/22/17	05/07/21	06/07/21	2.40%	2.37%	1477	49			(2,900,837.50)		(2,904,371.62)	
38145GAG5GOLDMAN SACHS GRP INC (CUSIP 38145GAG5)	06/23/20	11/15/20	11/15/21	2.35%	2.34%	510	17			(5,035,500.00)		(2,890,000.00)	
02665JLP3 - AMERICAN HONDA FINANCE CORP - CP	08/11/20	-	11/23/20	_		104	3			(11,989,599.97)		(12,000,000.00)	
94974BGR5-WELLS FARGO BANK - MTN (CUSIP 94974BGR5) - 3 YR. 6 MO.	06/29/17	-	12/07/20	2.55%	2.54%	1257	41	0	BBB+	3,039,840.00		3,000,000.00	3,000,960.00
89233GN44TOYOTA MOTOR CREDIT CORP - CP (CUSIP 89233GN44)	04/14/20		01/04/21	-		265	9	1	A1+	9,862,866.67		10,000,000.00	9,998,900.00
94974BFR6-WELLS FARGO - BOND (CUSIP 94974BFR6) - 3 YR. 4 MO.	09/13/17		01/22/21	3.00%	2.98%	1227	40	2	BBB+	2,575,700.00		2,500,000.00	2,509,100.00
5148X0P17 - LANDESBK BADEN-WURTT NY CP	10/05/20		02/01/21			119	4	2		2,468,461.74		2,470,000.00	2,469,061.40
80285PP14 - SANTANDER UK PLC CP	09/22/20		02/01/21	-	-	132	4	2	A1	9,993,400.00		10,000,000.00	9,997,200.00
02665JPN4 - AMERICAN HONDA FINANCE - CP	11/24/20		02/22/21	-		90	3	3	A2	1,289,202.70		1,290,000.00	1,289,200.20
02665JPP9 - AMERICAN HONDA FIN CORP - CP	11/25/20		02/23/21	-		90	3	3	A1+	10,794,330.00		10,800,000.00	10,793,196.00
69353REW4PNC BANK NA - NOTE (CUSIP 69353REW4) 4 YR 8 MO	08/24/17		04/29/21	2.15%	2.13%	1344	44	5	A	3,015,000.00		3,000,000.00	3,018,240.00
53948ATR2 - LLOYDS BANK CORP MKTS/NY CP	10/05/20		06/25/21	-		263	9	7	A1	2,495,997.22		2,500,000.00	2,496,700.00
53948AU25 - LLOYDS BANK CORP MKTS/NY CP	10/29/20		07/02/21	-		246	8	7	A1	1,247,864.57		1,250,000.00	1,248,275.00
36962G5J9GE CAPITAL CORP - INTERNOTES (CUSIP 36962G5J9) - 4 YR. 1 MO.	09/13/17		10/17/21	4.65%	4.48%	1495	49	11	BBB+	3,315,540.00		3,000,000.00	3,110,820.00
46625HJD3JPMORGAN CHASE - BOND (CUSIP 46625HJD3) - 4 YR. 4 MO.	09/13/17		01/24/22	4.50%	4.29%	1594	52	14	Α-	3,265,620.00		3,000,000.00	3,143,280.00
94974BFC9-WELLS FARGO BANK - NOTES (CUSIP 94974BFC9) - 3 YR. 1 MO.	01/29/19		03/08/22	3.50%	3.36%	1134	37	15	BBB+	5,044,300.00		5,000,000.00	5,197,000.00
38141GWC4 - GOLDMAN SACHS GRP INC SR UNSECURED CALLABLE	08/17/20	04/26/21	04/26/22	3.00%	2.96%	617	20	17	BBB+	10,174,400.00		10,000,000.00	10,104,800.00
38150AEJO - GOLDMAN SACHS GRP INC MTN	11/20/20	05/24/21	11/25/22	0.40%	0.40%	735	24	24	BBB+	5,000,000.00		5,000,000.00	4,978,450.00
94974BFJ4 - WELLS FARGO & CO	11/04/19		02/13/23	3.45%	3.25%	1197	39	26	BBB	4,988,160.00		4,800,000.00	5,093,760.00
38150AEF8 - GOLDMAN SACH GRP MTN	11/20/20	11/24/21	11/24/23	2.43%	0.60%	1099	36	36	BBB+	3,000,000.00		3,000,000.00	2,998,650.00
95001D5Y2-WELLS FARGO & CO	03/13/20	03/17/21	03/17/25	1.75%	1.75%	1830	60	52	BBB+	2,500,000.00		2,500,000.00	2,487,850.00
404280AV1-HSBC HOLDINGS PLC - BOND (CUSIP 404280AV1) - 2 YR.	03/04/19		03/08/21	3.40%	3.37%	735	24	3	Α-	2,015,460.00		2,000,000.00	2,016,380.00
06747PXW4-BARCLAYS BANL PLC - MTN (CUSIP 06747PXW4)	06/16/20	12/22/20	06/22/22	1.10%	1.10%	736	24	19	A	4,000,000.00		4,000,000.00	3,979,720.00
06747QBH9-BARCLAYS BANK PLC - MTN (CUSIP 06747QBH9)	07/29/20	01/31/21	07/31/22	0.95%	0.95%	732	24	20	Α	8,000,000.00		8,000,000.00	7,964,000.00
53944VAS8-LLOYDS BANK PLC	12/09/19		08/14/22	2.25%	2.18%	979	32	20	A+	2,009,300.00		2,000,000.00	2,063,380.00
83369MG48 - SOCIETE GENERALE COMPANY MTN CALLABLE	08/26/20	02/28/21	08/31/22	0.50%	0.50%	735	24	21		5,000,000.00		5,000,000.00	4,979,000.00
83369MK84 - SOCIETE GENERALE COMPANY MTN CALLABLE	09/25/20	12/30/20	03/29/23	0.60%	0.60%	915	30	28	Α	10,250,000.00		10,250,000.00	10,196,700.00
06747Q3B1-BARCLAYS BANK PLC - MTN (CUSIP 06747Q3B1)	06/29/20	07/02/21	01/02/24	1.35%	1.36%	1282	42	37	A	1,000,000.00		1,000,000.00	990,120.00
06747NX74-BARCLAYS BANK PLC	01/15/20	01/17/21	01/17/25	2.40%	2.41%	1829	60	50	A	2,000,000.00		2,000,000.00	1,989,220.00
06747PKV0-BARCLAYS BANK PLC - MTN (06747PKV0)	06/08/20	04/08/23	04/08/25	3.25%	3.14%				A	5,136,480.00		4,920,000.00	5,090,478.00
WFATREASURY MONEY MARKET	11/30/20	-	11/30/20	-	0.02%	0	0	-		89,263.32		89,263.32	89,263.32
WFA CASH	11/30/20	-	11/30/20	-		0	0			6,251.51		6,251.51	6,251.51
SUBTOTAL										123,577,437.73		122,375,514.83	123,299,955.43
TOTAL - GENERAL POOLED FUNDS / INVESTMENTS										162,558,763.84	G	161,356,840.94	162,288,071.54



SCHEDULE OF INVESTMENTS

RSA STAGE COACH SWEEP ACCOUNT REF: H

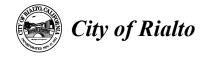
NOVEMBER 2020

	PURCHASE	CALL	MATURITY	COUPON		DAYS	MONTHS	REMAINING LIFE	CREDIT	AMOUNT		PAR	MARKET
SOURCE	DATE	DATE	DATE	RATE	YIELD	OF INV.	OF INV.	IN MONTHS	RATING	INVESTED	REF	VALUE	VALUE
WELLS FARGO CASH SWEEP ACCOUNT													
RSA ACCOUNT **	11/01/20		11/01/20	-		0	0			7,713,401.70		7,713,401.70	7,713,401.70
SHARES PURCHASED	11/01/20		11/30/20			29	1		-	22,535.81		22,535.81	22,535.81
SHARES REDEEMED	11/01/20	-	11/30/20	-		29	1	-		(1,436.48)		(1,436.48)	(1,436.48)
CASH SWEEP BALANCE / (FUNDS PENDING REDEMPTION) - RSA ACCOUNT **	11/01/20		11/30/20			29	1		-	0.50		0.00	0.50
WELLS FARGO INTEREST EARNED	11/01/20		11/30/20		0.01%	29	1		-	63.52		63.52	63.52
TOTAL - RSA INVESTMENTS										7,734,565.05	Н	7,734,564.55	7,734,565.05

SCHEDULE OF INVESTMENTS RUA PRE-EXISTING / INVESTMENTS - REF: I

NOVEMBER 2020

	PURCHASE	CALL	MATURITY	COUPON		DAYS	MONTHS	REMAINING LIFE	CREDIT	AMOUNT		PAR	MARKET
SOURCE	DATE	DATE	DATE	RATE	YIELD	OF INV.	OF INV.	IN MONTHS	RATING	INVESTED	REF	VALUE	VALUE
WELLS FARGO CASH SWEEP ACCOUNT	DAIL	DAIL	DATE	MIL	TILLED	Of litts.	Of litt.	IN MONTHO	IATINO	INVESTED	ILLI	VALUE	VALUE
POOLED FUNDS - RUA ACCOUNT **	11/01/20		11/01/20			0	0			3.810.005.74		3.810.005.74	3,810,005.74
SHARES PURCHASED	11/01/20		11/30/20			29	1			54.038.93		54.038.93	54.038.93
SHARES REDEEMED	11/01/20		11/30/20			29	4			(164,214.10)		(164,214.10)	(164,214.10)
INTEREST EARNED - WELLS FARGO	11/01/20		11/30/20	0.01%	0.01%	29	1			30.58		30.58	30.58
SUBTOTAL	11101120		11100/20	0.0170	0.0170		·			3.699.861.15		3.699.861.15	3.699.861.15
LAIF - CALIFORNIA STATE POOL										5,555,551.15		0,000,001110	
LAIF- POOLED FUNDS	11/01/20		11/01/20	0.60%	0.60%	0	0			100,272.76		100,272.76	100.272.76
SUBTOTAL	11101120		11101120	0.0070	0.00%	· ·	·			100,272.76		100,272.76	100,272,76
WELLS FARGO ADVISORS - RUA										,			
06747NQ72-BARCLAYS BNK PLC 2.250 11/22/22 '20 MTN	11/19/19	11/22/20	11/22/22	2.25%	2.24%	1099	36	24		(255,000.00)		(255,000.00)	
89233GNC6-TOYOTA MOTOR CREDIT CORPORATION	04/17/20		01/12/21			270	9	1	A1+	246,532.71		250,000.00	249,965.00
07274LRE9 - BAYERISCHE LANDESBK GIRO - CP	10/29/20		04/14/21			167	5	4		999,072.22		1,000,000.00	999,080.00
14912L7D7-CATERPILLAR FINANCIAL SERVICES CORP	04/02/20		10/01/21	1.93%	1.90%	547	18	10	A	248,477.50		250,000.00	253,405.00
61746BED4 - MORGAN STANLEY SR UNSECURED	08/11/20		11/17/21	2.63%	2.56%	463	15	12	BBB+	3,962,073.50		3,850,000.00	3,932,775.00
17327T3M6-CITI GLB MARKET 1,900 02/04/23 '21 MTN	01/30/20	02/04/21	02/04/23	1.90%	1.91%	1101	36	26	BBB+	2,750,000.00		2,750,000.00	2,729,347.50
29266NX93-ENERBANK USA SALT LAKE CITY UT - CD (CUSIP 29266NX93) - 4 YR.10 MO.	02/29/16		01/28/21	1.85%	1.84%	1795	59	2		252.098.18		248,000.00	248,731.60
40434AP29-HSBC BANK USA - CD (CUSIP 40434AP29) - 4 YR. 11 MO.	02/29/16	08/23/18	02/23/21	2.75%	2.73%	1821	60	3		248.301.67		248.000.00	249,666.56
95001UEJ7-WELLS FARGO BANK NA CD CALLABLE	02/06/20	02/28/21	02/28/23	1.75%	1.74%	1118	37	27		248.000.00		248.000.00	249,021.76
21688AAF9RABOBANK NEDERLAND - (CUSIP 21688AAF9) - 4 YR. 2 MO.	11/07/16		01/19/21	2.50%	2.49%	1534	50	2	A+	2.052.020.00		2.000.000.00	2,005,780.00
06747PXW4-BARCLAYS BANK PLC 1.100 06/22/20 '22 MTN	06/16/20	12/22/20	06/22/22	1.10%	1.10%	736	24	19	Α	1,000,000,00		1.000.000.00	994,930.00
83369MM74 - SOCIETE GENERALE BANK - MTN	10/14/20	01/19/21	10/19/22	0.40%	0.40%	735	24	23		2,000,000.00		2,000,000.00	1,990,020.00
83369MK84 - SOCIETE GENERALE MED TERM NTS CALLABLE	09/25/20	12/30/20	03/29/23	0.60%	0.60%	915	30	28	Α	2,750,000.00		2,750,000.00	2,735,700.00
06747NX74-BARCLAYS BNK PLC 2.400 01/17/25 '21 MTN	01/15/20	01/17/21	01/17/25	2.40%	2.41%	1829	60	50	A	1,000,000.00		1,000,000.00	994,610.00
WFA TREASURY MONEY MARKET	11/01/20		11/30/20	2.4070	0.02%	29	1			270,760.05		270,760.05	270,760.05
WFA CASH	11/01/20		11/30/20		0.0276	29	1			0.67		0.67	0.67
SUBTOTAL	11101120		1.,55720				'			18,027,336.50		17,864,760.72	17,903,793.14
TOTAL - RUA PRE-EXISTING INVESTMENTS										21.827.470.41	1 -	21,664,894,63	21.703.927.05



SCHEDULE OF INVESTMENTS OTHER BANK ACCOUNTS - CASH SWEEP ACCOUNTS - REF: J

NOVEMBER 2020

	PURCHASE	CALL	MATURITY	COUPON		DAYS	MONTHS	REMAINING LIFE	CREDIT	AMOUNT		PAR	MARKET
SOURCE	DATE	DATE	DATE	RATE	YIELD	OF INV.	OF INV.	IN MONTHS	RATING	INVESTED	REF	VALUE	VALUE
WELLS FARGO CASH SWEEP ACCOUNT - SPORTS CENTER & POOL													
SPORTS CENTER & POOL ACCOUNT **	11/01/20		11/01/20		-	0	0		-	191,293.65		191,293.65	191,293.65
SHARES REDEEMED	11/01/20	-	11/30/20			29	1		-	(90.65)		(90.65)	(90.65)
INTEREST EARNED - SPORTS CENTER &POOL ACCOUNT **	11/01/20		11/30/20		0.01%	29	1		-	1.57		1.57	1.57
SUBTOTAL										191,204.57		191,204.57	191,204.57
WELLS FARGO CASH SWEEP ACCOUNT - AMBULANCE LOCKBOX													
AMBULANCE LOCKBOX ACCOUNT **	11/01/20		11/01/20		-	0	0		_	4,884.99		4,884.99	4,884.99
SHARES PURCHASED	11/01/20		11/30/20		-	29	1			30,852.90		30,852.90	30,852.90
SHARES REDEEMED	11/01/20	-	11/30/20			29	1		-	(35,737.89)		(35,737.89)	(35,737.89)
INTEREST EARNED - AMBULANCE LOCKBOX ACCOUNT **	11/01/20		11/30/20		0.01%	29	1		-	0.02		0.02	0.02
SUBTOTAL										0.02		0.02	0.02
WELLS FARGO CASH SWEEP ACCOUNT - FLEXIBLE BENEFIT													
FLEXIBLE BENEFIT ACCOUNT**	11/01/20		11/01/20		-	0	0		_	34,512.43		34,512.43	34,512.43
INTEREST EARNED - FLEXIBLE BENEFIT ACCOUNT**	11/01/20		11/30/20		0.01%	29	1		-	0.28		0.28	0.28
SUBTOTAL										34,512.71		34,512.71	34,512.71
TOTAL - OTHER BANK ACCOUNTS INVESTMENTS										225,717.30	J	225,717.30	225,717.30

SCHEDULE OF INVESTMENTS CEMETERY ENDOWMENT FUND - REF: K

NOVEMBER 2020

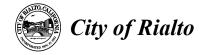
	PURCHASE	CALL	MATURITY	COUPON		DAYS	MONTHS	REMAINING LIFE	CREDIT	AMOUNT		PAR	MARKET
SOURCE	DATE	DATE	DATE	RATE	YIELD	OF INV.	OF INV.	IN MONTHS	RATING	INVESTED	REF	VALUE	VALUE
WELLS FARGO ADVISORS - CEMETERY ENDOWMENT FUND													
95001D6G0 - WELLS FARGO & CO MTN CALLABLE	03/31/20	04/02/21	10/02/23	3.25%	3.24%	1280	42	34	BBB+	310,000.00		310,000.00	310,080.60
WFA TREASURY MONEY MARKET	11/01/20	-	11/30/20		0.01%	29	1			100.84		100.84	100.84
WFA CASH	11/01/20	-	11/30/20			29	1	-		5,037.87		5,037.87	5,037.87
TOTAL - CEMETERY ENDOWMENT FUND										315,138.71	К	315,138.71	315,219.31

SCHEDULE OF INVESTMENTS

PEPPER AVENUE EXTENSION (RESTRICTED FUNDS) - REF: L

NOVEMBER 2020

	PURCHASE	CALL	MATURITY	COUPON		DAYS	MONTHS	REMAINING LIFE	CREDIT	AMOUNT		PAR	MARKET
SOURCE	DATE	DATE	DATE	RATE	YIELD	OF INV.	OF INV.	IN MONTHS	RATING	INVESTED	REF	VALUE	VALUE
PEPPER AVENUE EXTENSION - RESTRICTED FUNDS													
LINE OF CREDIT - WELLS FARGO	06/01/20		12/31/21			578	19	13	_	160,190.40		160,190.40	160,190.40
COLLATERAL CERTIFICATE OF DEPOSIT - WELLS FARGO	07/12/20		07/12/21		0.01%	365	12	7	-	163,229.74		163,229.74	163,229.74
TOTAL - PEPPER AVENUE EXTENSION RESTRICTED ACCOUNTS										323,420.14	L	323,420.14	323,420.14



SCHEDULE OF INVESTMENTS

GENERAL FUND ECONOMIC RESERVE (RESTRICTED FUNDS) - REF: M

NOVEMBER 2020

	PURCHASE	CALL	MATURITY	COUPON		DAYS	MONTHS	REMAINING LIFE	CREDIT	AMOUNT		PAR	MARKET
SOURCE	DATE	DATE	DATE	RATE	YIELD	OF INV.	OF INV.	IN MONTHS	RATING	INVESTED	REF	VALUE	VALUE
WELLS FARGO CASH SWEEP ACCOUNT - ECONOMIC RESERVE													
GENERAL FUND ECONOMIC RESERVE	11/01/20		11/30/20			0	0			25,775,071.66		25,775,071.66	25,775,071.66
INTEREST EARNED - GENERAL FUND ECONOMIC RESERVE	11/01/20		11/30/20		0.01%	0	0	-		157.01		157.01	157.01
TOTAL - GENERAL FUND ECONOMIC RESERVE										25,775,228.67	М	25,775,228.67	25,775,228.67

SCHEDULE OF INVESTMENTS

PUBLIC AGENCY RETIREMENT - OPEB (RESTRICTED FUNDS) - REF: N

NOVEMBER 2020

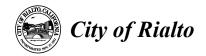
	PURCHASE	CALL	MATURITY	COUPON		DAYS	MONTHS	REMAINING LIFE	CREDIT	AMOUNT		PAR	MARKET
SOURCE	DATE	DATE	DATE	RATE	YIELD	OF INV.	OF INV.	IN MONTHS	RATING	INVESTED	REF	VALUE	VALUE
HIGHMARK CAPITAL MANAGEMENT													
PARS OPEB TRUST PROGRAM	11/01/20	-	11/01/20			0	0		-	16,810,801.86		16,810,801.86	18,388,085.78
TRUST FEES	11/01/20	-	11/30/20			29	1			(7,073.10)		(7,073.10)	(7,073.10)
INTEREST EARNED	11/01/20	-	11/30/20			29	1			15,048.11		15,048.11	15,048.11
UNREALIZED GAIN/LOSS	11/01/20	_	11/30/20			29	1	-		0.00		0.00	1,563,682.72
TOTAL - PUBLIC AGENCY RETIREMENT (RESTRICTED FUNDS)										16,818,776.87	N	16,818,776.87	19,959,743.51

SCHEDULE OF INVESTMENTS

CASH W/FISCAL AGENTS (RESTRICTED BOND ISSUES) - REF: O

NOVEMBER 2020

	PURCHASE	CALL	MATURITY	COUPON		DAYS	MONTHS	REMAINING LIFE	CREDIT	AMOUNT		PAR	MARKET
SOURCE	DATE	DATE	DATE	RATE	YIELD	OF INV.	OF INV.	IN MONTHS	RATING	INVESTED	REF	VALUE	VALUE
CASH WITH FISCAL AGENT													
1 - 2007 COPS	11/01/20		11/30/20			29	1	-		0.00		0.00	0.00
2 - 2008 SERIES B	11/01/20		11/30/20			29	1		-	2,960,624.51		2,960,624.51	2,960,624.51
3 - 2008 SERIES C	11/01/20	-	11/30/20			29	1	_		1,858,772.18		1,858,772.18	1,858,772.18
4 - 2014 SERIES A	11/01/20		11/30/20			29	1		-	30.23		30.23	30.23
5 - 2015 SERIES A & B	11/01/20	-	11/30/20			29	1	_		21.76		21.76	21.76
6 - 2015 SERIES C	11/01/20		11/30/20			29	1		-	12.74		12.74	12.74
7 - 2018 REFUNDING 2008 SERIES A	11/01/20		11/30/20			29	1		-	22.22		22.22	22.22
8 - 2016 ELM PARK	11/01/20	-	11/30/20			29	1	_		454,025.22		454,025.22	454,025.22
TOTAL - CASH WIFISCAL AGENTS (RESTRICTED BOND ISSUES)										5,273,508.86	0	5,273,508.86	5,273,508.86



SCHEDULE OF INVESTMENTS

CASH W/FISCAL AGENTS - RUA (CONCESSION AGREEMENT) - REF: P

NOVEMBER 2020

	PURCHASE	CALL	MATURITY	COUPON		DAYS	MONTHS	REMAINING LIFE	CREDIT	AMOUNT		PAR	MARKET
SOURCE	DATE	DATE	DATE	RATE	YIELD	OF INV.	OF INV.	IN MONTHS	RATING	INVESTED	REF	VALUE	VALUE
CASH WITH FISCAL AGENTS - RUA (CONCESSION AGREEMENT)													
1 - RIALTO TRUST AND RUA LOCKBOX ACCOUNTS	11/01/20		11/30/20			29	1			8,598,995.27		8,598,995.27	8,598,995.27
2 - WASTEWATER ACCOUNTS	11/01/20		11/30/20			29	1	-		10,459,226.30		10,459,226.30	10,468,099.74
3 - WATER ACCOUNTS	11/01/20		11/30/20			29	1			6,739,519.80		6,739,519.80	6,739,519.80
TOTAL - CASH W/FISCAL AGENTS - RUA (CONCESSION AGREEMENT)										25,797,741.37	Р	25,797,741.37	25,806,614.81

NOTE. P2. CASH WIFISCAL AGENTS - RUA, WASTEWATER RESERVE ACCOUNT AS OF 11/30/2020, INCLUDES CASH AND INVESTMENTS, \$5,395,603.63 AND \$992,000.00 RESPECTIVELY.

NOTE. P3. CASH W/FISCAL AGENTS - RUA, WATER RESERVE ACCOUNT AS OF 11/30/2020, INCLUDES CASH AND CASH EQUIVALENTS AT \$3,614,370.41.

RECAP - INVESTMENTS & CASH W/FISCAL AGENTS

	REF
GENERAL POOLED FUNDS / INVESTMENTS 162,558,763.84	G
RSA / STAGE COACH SWEEP ACCOUNT 7,734,565.05	Н
RUA / INVESTMENTS & STAGE COACH SWEEP ACCOUNT 21,827,470.41	I
OTHER BANK ACCOUNTS / STAGE COACH ACCOUNTS 225,717.30	J
CEMETERY ENDOWMENT FUND / INVESTMENTS 315,138.71	K
PEPPER AVENUE EXTENSION - LINE OF CREDIT & CD (RESTRICTED FUNDS) 323,420.14	L
GENERAL FUND ECONOMIC RESERVE (RESTRICTED FUNDS) 25,775,228.67	M
PUBLIC AGENCY RETIREMENT - OPEB (RESTRICTED FUNDS) 16,818,776.87	N
CASH W/FISCAL AGENTS (RESTRICTED BOND ISSUES) 5,273,508.86	0
CASH W/FISCAL AGENTS - RUA (CONCESSION AGREEMENT) 25,797,741.37	Р
TOTAL - RECAP INVESTMENTS & CASH W/FISCAL AGENTS 266,650,331.22	(G-P)



City of Rialto

INVESTMENT INTEREST & GAINS/(LOSS) SCHEDULE NOVEMBER 2020

INTEREST & GAIN/(LOSS) SUMMARY	7/31/20 - 10/31/20	11/30/2020	TOTAL TO DATE
GENERAL POOLED FUNDS / INVESTMENTS	1,320,717.17	81,368.03	1,402,085.20
RSA BANK SWEEP ACCOUNT INTEREST	997.94	63.52	1,061.46
RUA PRE-EXISTING / INVESTMENTS	147,240.27	66,475.65	213,715.92
OTHER BANK ACCOUNTS	18.52	1.87	20.39
ESCROW ACCOUNTS	49,196.90	6,438.83	55,635.73
CEMETERY ENDOWMENT (RESTRICTED ACCOUNTS)	5,041.75	1.09	5,042.84
PEPPER AVENUE EXTENSION (RESTRICTED ACCOUNTS)	-	-	-
GENERAL FUND ECONOMIC RESERVE (RESTRICTED FUNDS)	1,822.66	157.01	1,979.67
PUBLIC AGENCY RETIREMENT OPEB (RESTRICTED FUNDS)	279,314.76	15,048.11	294,362.87
CASH W/FISCAL AGENTS - (RESTRICTED BOND ISSUES)	1,373.57	145.62	1,519.19
CASH W/FISCAL AGENTS - RUA (CONCESSION AGREEMENT)	22,393.19	4,157.73	26,550.92
TOTAL	1,828,116.73	173,857.46	2,001,974.19

PUBLIC AGENCY RETIREMENT OPEB (RESTRICTED FUNDS) MONTHLY DETAIL	Unrealized Gain(Loss)	Interest	Expenses	Total To Date
07/31/20	658,716.16	15,242.20	6,931.21	667,027.15
08/31/20	475,359.05	203,557.60	7,076.81	671,839.84
09/30/20	(423,751.65)	44,570.18	7,146.85	(386,328.32)
10/31/20	(202,301.35)	15,944.78	7,120.31	(193,476.88)
11/30/20	1,563,682.72	15,048.11	7,073.10	1,571,657.73
12/31/20	0.00	0.00	0.00	0.00
01/31/21	0.00	0.00	0.00	0.00
02/28/21	0.00	0.00	0.00	0.00
03/31/21	0.00	0.00	0.00	0.00
04/30/21	0.00	0.00	0.00	0.00
05/31/21	0.00	0.00	0.00	0.00
06/30/20	0.00	0.00	0.00	0.00
TOTAL- PUBLIC AGENCY RETIREMENT OPEB (RESTRICTED FUNDS)	2,071,704.93	294,362.87	35,348.28	2,330,719.52



TREASURER'S REPORT - GLOSSARY OF TERMS

- Accrued Interest The interest that has accumulated on a bond since the last interest payment up to, but not including, the settlement date. Accrued interest occurs as a result of the difference in timing of cash flows and the measurement of these cash flows.
- Call Date The call date is the date on which a bond can be redeemed before maturity. If the issuer feels there is a benefit to refinancing the issue, the bond may be redeemed on the call date at par or at a small premium to par.
- Coupon Rate A coupon rate is the yield paid by a fixed-income security; a fixed-income security's coupon rate is simply just the annual coupon payments paid by the issuer relative to the bond's face or par value.
- Credit Rating The credit rating is a financial indicator to potential investors of debt securities such as bonds. These are assigned by credit rating agencies such as Moody's, Standard & Poor's, and Fitch, which publish code designations (such as AAA, B, CC) to express their assessment of the risk quality of a bond.
- Original Cost/Amount Invested The original cost of an asset takes into consideration all of the costs that can be attributed to its purchase and to putting the asset to use.
- ❖ Market Value is the price an asset would fetch in the marketplace, or the value that the investment community gives to a particular equity or business.
- ❖ Par Value The face value of a bond. Par value is important for a bond or fixed-income instrument because it determines its maturity value as well as the dollar value of coupon payments.
- Realized Gain/(Loss) Realized gain/loss is the cumulative amount of realized gains and losses resulting from the sale of securities. A realized loss is the monetary value of a loss that results from a trade
- StageCoach Sweep Account A sweep account automatically transfers cash funds into a safe but higher interest-earning investment option at the close of each business day, e.g. into a money market fund. Sweep accounts try to minimize idle cash drag by capitalizing on the immediate availability of higher-interest accounts.



TREASURER'S REPORT - GLOSSARY OF TERMS

- Unrealized Gains/(Loss) a profitable/(losing) position that has yet to be cashed in. The actual gain/(loss) is not realized until the position is closed. A position with an unrealized gain may eventually turn into a position with an unrealized loss, as the market fluctuates and vice versa.
- ❖ Yield The income return on an investment. This refers to the interest or dividends received from a security and is expressed as a percentage based on the investment's cost and its current market value.